



### At Knights Enham Schools we provide...

Inclusive and ambitious learning experiences where our school community feels safe and motivated to achieve their best.

'Together We Achieve'

### **Restrictive Physical Intervention in School Policy**

### based on a model policy from Hampshire County Council

Approved: September 2024

Review: September 2025



### **Knights Enham Schools**

### **Restrictive Physical Intervention Policy**

### 1 Background

We define restrictive physical intervention as follows:

Restrictive physical intervention is when a member of staff uses force intentionally to restrict a child's movement against his or her will.

All staff within this setting aim to help children take responsibility for their own behaviour. We do this through a combination of approaches, which include:

- positive role modelling
- teaching an interesting and challenging curriculum
- setting and enforcing appropriate boundaries and expectations
- and providing supportive feedback.

More details about this and our general approach to promoting positive behaviour can be found in our behaviour policy.

There are times when children's behaviour presents particular challenges that may require restrictive physical intervention. This policy sets out our expectations for the use of such intervention. It is not intended to refer to the general use of physical contact which might be appropriate in a range of situations, such as:

- giving physical guidance to children (for example in practical activities and PE)
- providing emotional support when a child is distressed
- providing physical care (such as first aid or toileting).

This policy is consistent with our Child Protection and Equal Opportunities policies, and with national and local guidance for schools on safeguarding children.

We exercise appropriate care when using physical contact (there is further guidance in our Child Protection policy); there are some children for whom physical contact would be inappropriate (such as those with a history of physical or sexual abuse, or those from certain cultural/religious groups). We pay careful attention to issues of gender and privacy, and to any specific requirements of certain cultural/religious groups.

### 2 Principles for the use of restrictive physical intervention

#### 2.1 In the context of positive approaches

We only use restrictive physical intervention where the risks involved in using force are outweighed by the risks involved in not using force. It is not our preferred way of managing children's behaviour. Restrictive physical intervention may be used only in the context of a well-established and well implemented positive behaviour management framework with the exception of emergency situations. We describe our approach to promoting positive



behaviour in our Behaviour Policy. We aim to do all we can in order to avoid using restrictive physical intervention.

We would only use restrictive physical intervention where we judge that there is no reasonably practicable less intrusive alternative. However, there may be rare situations of such concern where we judge that we would need to use restrictive physical intervention immediately. We would use restrictive physical intervention at the same time as using other approaches, such as saying, "Stop!" and giving a warning (linked to the Knights' Way) of what might happen next. Safety is always a paramount concern and staff are not advised to use restrictive physical intervention if it is likely to put themselves at risk. We will make parents/guardians aware of our Physical Intervention policy alongside other policies when their youngster joins our school.

### 2.2 Duty of care

We all have a duty of care towards the children in our setting. This duty of care applies as much to what we *don't* do as what we *do* do. When children are in danger of hurting themselves or others, or of causing significant damage to property, we have a responsibility to intervene. In most cases, this involves an attempt to divert the child to another activity or a simple instruction to "Stop!" along with a warning of what might happen next. However, if we judge that it is necessary, we may use restrictive physical intervention.

### 2.3 Reasonable force

When we need to use restrictive physical intervention, we use it within the principle of reasonable force. This means using an amount of force in proportion to the circumstances. We use as little force as is necessary in order to maintain safety, and we use this for as short a period as possible.

### 3 When restrictive physical intervention might be used

The use of restrictive physical intervention may be justified where a pupil is:

- 1. committing an offence (or, for a pupil under the age of criminal responsibility, what would be an offence for an older pupil)
- 2. causing personal injury to, or damage to the property of, any person (including the pupil himself); or
- prejudicing the maintenance of good order and discipline at the school or among any pupils receiving education at the school, whether during a teaching session or otherwise.

Restrictive physical intervention may also be appropriate where, although none of the above have yet happened, they are judged as highly likely to be about to happen.

We are very cautious about using restrictive physical intervention where there are no immediate concerns about possible injury or exceptional damage to property. Restrictive physical intervention would only be used in exceptional circumstances, with staff that know the student well and who are able to make informed judgements about the relative risks of using, or not using, restrictive physical intervention; for example stopping a younger child leaving the school site.



The main aim of restrictive physical intervention is usually to maintain or restore safety. We acknowledge that there may be times when restrictive physical intervention may be justified as a reasonable and proportional response to prevent damage to property or to maintain good order and discipline at the school.

However, we would be particularly careful to consider all other options available before using restrictive physical intervention to achieve either of these goals. In all cases, we remember that, even if the aim is to re-establish good order, restrictive physical intervention may actually escalate the difficulty.

If we judge that restrictive physical intervention would make the situation worse, we would not use it, but would do something else (like go to seek help, make the area safe or warn about what might happen next and issue an instruction to stop) consistent with our duty of care.

Staff take into consideration that the best interest of the child is paramount and this should then be weighed up against the safety and rights of others. To be confident in our judgements, we ensure staff are up to date with recent legislation and guidance of good practice in the area.

Our duty of care means that we might use a restrictive physical intervention if a child is trying to leave our site and we judged that they would be at unacceptable risk. This duty of care also extends beyond our site boundaries: there may also be situations where we need to use restrictive physical intervention when we have control or charge of children off site (e.g. on trips).

We never use restrictive physical intervention out of anger or as a punishment.

### 4 Who can use restrictive physical intervention

If the use of restrictive physical intervention is appropriate, and is part of a positive behaviour management framework, a member of staff who knows the child well should be involved, and where possible, trained through an accredited provider in the use of restrictive physical intervention. However, in an emergency, any of the following may be able to use reasonable force in the circumstances set out in Section 93 of the Education and Inspections Act (2006):

- 1. any teacher who works at the school, and
- 2. any other person whom the headteacher has authorised to have control or charge of pupils, including:
  - (a) support staff whose job normally includes supervising pupils such as teaching assistants, learning support assistants, learning mentors and lunchtime supervisors; and
  - (b) people to whom the headteacher has given temporary authorisation to have control or charge of pupils such as paid members of staff whose job does not normally involve supervising pupils (for example catering or premises-related staff) and unpaid volunteers (for example parents accompanying pupils on school-organised visits) but not prefects.



### 5 Planning around an individual and risk assessment

In most situations, our use of restrictive physical intervention is in the context of a prior risk assessment which considers:

- a) What the risks are
- b) Who is at risk and how
- c) What we can do to manage the risk (this may include the possible use of restrictive physical intervention)

We use this risk assessment to inform the individual behaviour plan that we develop to support the child. If this behaviour plan includes restrictive physical intervention it will be as just one part of a whole approach to supporting the child's behaviour. The behaviour plan outlines:

- Our understanding of what the child is trying to achieve or communicate through his/her behaviour.
- How we adapt our environment to better meet the child's needs.
- How we teach and encourage the child to use new, more appropriate behaviours.
- How we reward the child when he or she makes progress.
- How we respond when the child's behaviour is challenging (responsive strategies).

We pay particular attention to responsive strategies. We use a range of approaches (including humour, distraction, relocation, and offering choices) as direct alternatives to using restrictive physical intervention. We choose these responsive strategies in the light of our risk assessment.

We draw from as many different viewpoints as possible when we anticipate that an individual child's behaviour may require some form of restrictive physical intervention. In particular, we include the child's perspective. We also involve the child's parents (or those with parental responsibility), advocates where appropriate, staff from our school who work with the child, and any visiting support staff (such as Educational Psychologists, Primary Behaviour Service, Speech and Language Therapists, Social Workers and colleagues from the Child and Adolescent Mental Health Services). We record the outcome from these planning meetings and seek parental signature to confirm their knowledge of our planned approach. We review these plans at least once every four to six months, or more frequently if there are any concerns about the nature of frequency of the use of restrictive physical intervention or where there are any major changes to the child's circumstances.

We recognise that there may be some children within our school who find physical contact in general particularly unwelcome as a consequence of their culture/religious group or disability. There may be others for whom such contact is troubling as a result of their personal history, in particular of abuse. We have systems to alert staff discreetly to such issues so that we can plan accordingly to meet individual children's needs.

Where an individual child has an individual positive behaviour management plan, which includes the use of restrictive physical intervention, we ensure that such staff receive appropriate training and support in behaviour management as well as restrictive physical



intervention. We consider staff and children's physical and emotional health when we make these plans and consult with the child and their parents/guardians.

Where a child does not have an existing behaviour plan or risk assessment – i.e., in an emergency, staff do their best, using reasonable force within their duty of care.

### 6 What type of restrictive physical intervention can be used

Any use of restrictive physical intervention by our staff should be consistent with the principle of reasonable force. In all cases, staff should be guided in their choices of action by the principles in section 2 above.

Staff should not act in ways that might reasonably be expected to cause injury, for example by:

- holding a child around the neck or collar or in any other way that might restrict the child's ability to breathe
- twisting or forcing limbs against a joint
- holding a child by the hair or ear.

Where staff need specific training in the use of restrictive physical intervention, we arrange that they should receive Team Teach training, through Hampshire County Council. This training is accredited by the Institute of Conflict Management (ICM). We ensure that staff have access to appropriate refresher training.

Further, we actively work to ensure general training is accessed by our staff in the following areas:

- those relating to legal issues policy and risk assessment
- understanding behaviour and planning for change.
- de-escalation techniques.

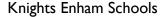
A record of such training is kept and monitored. **See Appendix 3.** 

We do not plan for and do not advise, except in emergency situations, staff to use seclusion.

Seclusion is where a young person is forced to spend time alone in a room against their will.

### Examples could include:

- Where a child has been escorted to a room in order to remove them from a dangerous situation and staff members observe them from outside of the room whilst holding the door shut (e.g. through a window), or the door being locked.
- Where a staff member has removed all the class members from a room and in order to prevent the pupil displaying the challenging behaviour from following, the door is shut so they are prevented from leaving.





If we need to seek further advice around the use of seclusion, other than in an isolated emergency situation, we would contact the lead Educational Psychologist as named in Appendix 6 for further advice and guidance.

We carefully consider wider issues around the *long term* segregation of children and young people (e.g., including the removal of outdoor spaces or educating children or young people away from peers) and are clear about how these relate to Article 5 of the Human Rights Act (1998). The reasons for any courses of action should are clearly explained to the young person and their family.

### 7 Recording and reporting

We record any use of restrictive physical intervention using the form displayed in the school staff room (See Appendix 1) We do this as soon as possible after an event, ideally within 24 hours. Where an incident causes injury to a member of staff, it should be recorded as per the corporate accident/incident reporting procedure using the online report form. Further, our governing body ensures that procedures are in place for recording significant incidents and then reporting these incidents as soon as possible to pupil's parents.

After using restrictive physical intervention, we ensure that the headteacher is informed as soon as possible. We also inform parents by phone (or by letter or note home with the child if this is not possible). A copy of the record form is added to the school online platform, Cpoms and is also available for parents to read. Records are retained for 22 years after the date of birth of the child.

In rare cases, we might need to inform the police, such as in incidents that involve the possession of weapons. This would be in line with our general practice, informed by the DfE Guidance Searching, Screening and Confiscation: Advice for schools (2018) and Section 45 of the Violent Crime Reduction Act 2006.

### 8 Supporting and reviewing

We recognise that it is distressing to be involved in a physical intervention, whether as the child being held, the person doing the holding, or someone observing or hearing about what has happened.

After a restrictive physical intervention, we give support to the child so that they can understand why it was necessary. Where we can, we record how the child felt about this<sup>1</sup>. Where it is appropriate, we have the same sort of conversations with other children who observed what happened. In all cases, we will wait until the child has calmed down enough to be able to talk productively and learn from this conversation. If necessary, the child will be asked whether he or she has been injured so that appropriate first aid can be given. This also gives the child an opportunity to say whether anything inappropriate has happened in connection with the incident.

<sup>&</sup>lt;sup>1</sup> We use the guidance in the Hampshire document *Planning and recording physical intervention in schools* (updated 2019) – we support the child to help them record their views.



We also support adults who were involved, either actively or as observers, by giving them the chance to talk through what has happened with the most appropriate person from the staff team.

A key aim of our after-incident support is to repair any potential strain to the relationship between the child and the people that were involved in the restrictive physical intervention.

After a restrictive physical intervention, the incident is discussed in the next Senior Leadership Meeting and we consider whether the individual behaviour plan needs to be reviewed so that we can reduce the risk of needing to use restrictive physical intervention again.

### 9 Monitoring

We monitor the use of restrictive physical intervention in our school. Daniel Whitehouse (HT) is responsible for reviewing the records on a termly basis with the Senior Leadership Team, and more often if the need arises, so that appropriate action can be taken. The information is also used by the governing body when this policy and related policies are reviewed.

Our analysis considers equalities issues such as age, gender, disability, culture and religion issues in order to make sure that there is no potential discrimination; we also consider potential child protection issues. We look for any trends in the relative use of restrictive physical intervention across different staff members and across different times of day or settings. Our aims are to protect children, to avoid discrimination and to develop our ability to meet the needs of children without using restrictive physical intervention. We report this analysis back to the governing body so that appropriate further action can be taken and monitored.

### 10 Concerns and complaints

The use of restrictive physical intervention is distressing to all involved and can lead to concerns, allegations or complaints of inappropriate or excessive use. In particular, a child might complain about the use of restrictive physical intervention in the heat of the moment but on further reflection might better understand why it happened. In other situations, further reflection might lead the child to feel strongly that the use of restrictive physical intervention was inappropriate. This is why we are careful to ensure all children have a chance to review the incident after they have calmed down.

If a child or parent has a concern about the way restrictive physical intervention has been used, our school's complaints procedure explains how to take the matter further and how long we will take to respond to these concerns.

Where there is an allegation of assault or abusive behaviour, we ensure that the headteacher is immediately informed. We would also follow our child protection procedures. In the absence of the headteacher, in relation to restrictive physical intervention, we ensure that the deputy headteacher is informed. If the concern, complaint or allegation concerns the headteacher, we ensure that the Chair of Governors is informed.





Our staff will always seek to avoid injury to the pupil, but it is possible that bruising or scratching may occur accidentally. This is not to be seen as necessarily a failure of professional technique but a regrettable and infrequent side effect of making sure the service user remain safe.

If parents/carers are not satisfied with the way the complaint has been handled, they have the right to take the matter further as set out in our complaints procedure.

The results and procedures used in dealing with complaints are monitored by the governing body.

### 11 Reviewing this policy

We adopted this policy on September 2023. It is next due for review by September 2024.

# Summary guidance for staff on the use of physical intervention

#### Introduction

This guidance for staff is a summary of our school's detailed policy on the use of physical intervention. Where staff are in any doubt about the use of physical intervention, they should refer to the full policy.

This summary guidance refers to the use of restrictive physical intervention (restraint) which we define as "when a member of staff uses force intentionally to restrict a child's movement against his or her will". Staff should not feel inhibited from providing physical intervention under other circumstances, such as providing physical support or emotional comfort where such support is professionally appropriate. The use of such support must be consistent with our Child Protection policy.

### Who can restrain? Under what circumstances can restraint be used?

Everyone has the right to use reasonable force to prevent actual or potential injury to people or damage to property (Common law power). Injury to people can include situations where a child's behaviour is putting him or herself at risk. In all situations, staff should always aim to use a less intrusive technique (such as issuing direct instructions, clearing the space of danger or seeking additional support) unless they judge that using such a technique is likely to make the situation worse.

Teachers and other authorised staff (see full policy for more details about this) may also use reasonable force where a child's behaviour is prejudicial to the maintenance of good order.

### **Knights Enham Schools**



Staff should be very cautious about using restrictive physical intervention under such circumstances, as it would only be appropriate in exceptional circumstances.

Statutory power - Section 93 of the *Education and Inspections Act* (2006) enables school staff under statutory power to use such force as is reasonable and proportionate to prevent a pupil from doing or continuing to do any of the following:

- committing an offence (or, for a pupil under the age of criminal responsibility, what would be an offence for an older pupil)
- causing personal injury to, or damage to the property of, any person (including the pupil himself) and
- prejudicing the maintenance of good order and discipline at the school or among any pupils receiving education at the school, whether during a teaching session or otherwise).

Restraint should never be used as a substitute for good behaviour management, nor should it be employed in an angry, frustrated, threatening or punishing manner.

Although all staff have a duty of care to take appropriate steps in a dangerous situation, this does not mean that they have to use restraint if they judge that their attempts to do so are likely to escalate the situation. They may instead issue a direction to stop, call for additional assistance or take appropriate action to make the environment as safe as possible (e.g. by clearing the room of children).

Where it is anticipated that a individual pupil's behaviour makes it likely that they may be restrained, a risk assessment and intervention plan should be developed and implemented.

### What type of restraint can be used?

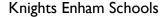
Any use of restrictive physical intervention should be consistent with the principle of reasonable force. This means it needs to be in proportion to the risks of the situation, and that as little force is used as possible, for as short a period of time, in order to restore safety. Staff should:

### **Before physical contact:**

Use all reasonable efforts to avoid the use of physical intervention to manage children's behaviour. This includes issuing verbal instructions and a warning of an intention to intervene physically.

Try to summon additional support before intervening. Such support may simply be present as an observer or may be ready to give additional physical support as necessary.

Be aware of personal space and the way that physical risks increase when a member of staff enters the personal space of a distressed or angry child. (Staff should also note that any uninvited interference with a student's property may be interpreted by them as an invasion of their personal space.) Staff should either stay well away or close the gap between





themselves and the child very rapidly, without leaving a "buffer zone" in which they can get punched or kicked.

Avoid using a "frontal", "squaring up" approach, which exposes the sensitive parts of the body, and which may be perceived as threatening. Instead, staff should adopt a sideways stance, with their feet in a wide, stable base. This keeps the head in a safer position, as well as turning the sensitive parts of the body away from punches or kicks. Hands should be kept visible, using open palms to communicate lack of threat.

### Where physical contact is necessary:

Aim for side-by-side contact with the child. Staff should avoid positioning themselves in front of the child (to reduce the risk of being kicked) and should also avoid adopting a position from behind that might lead to allegations of sexual misconduct. In the side-by-side position, staff should aim to have no gap between the adult's and child's body. This minimises the risk of impact and damage.

Aim to keep the adult's back as straight and aligned (untwisted) as possible. We acknowledge that this is difficult, given that the children we work with are frequently smaller than us.

When attempting to make safe if a child has hold of another person (adult or child), ensure they are able to release their grip, but stabilise their position for balance, and make safe by ensuring they cannot pull away.

Beware in particular of head positioning, to avoid clashes of heads with the child.

Hold children by "long" bones, i.e. avoid grasping at joints where pain and damage are most likely. For example, staff should aim to hold on the forearm or upper arm rather than the hand, elbow or shoulder.

Ensure that there is no restriction to the child's ability to breathe. In particular, this means avoiding holding a child around the chest cavity or stomach.

Do all that they can to avoid lifting children.

Keep talking to the child (for example, "When you stop kicking me, I will release my hold") unless it is judged that continuing communication is likely to make the situation worse.

Don't expect the child to apologise or show remorse in the heat of the moment.

Use as little restrictive force as is necessary in order to maintain safety and for as short a period of time as possible.

#### After an incident

It is distressing to be involved in a restrictive physical intervention, whether as the child being held, the person doing the holding, or someone observing or hearing about what has

### Knights Enham Schools

### Restrictive Physical Intervention Policy



happened. All those involved in the incident should receive support to help them talk about what has happened and, where necessary, record their views.

Where appropriate and possible, we also encourage staff to contact the Employee Support Line (ESL), a confidential counselling/support line on 023 8062 6606 or Teacher Support Line on 08000 562 561.

Staff should inform the headteacher as soon as possible after an incident of restrictive physical intervention; parents/carers should also be informed. The physical intervention record should be completed as soon as possible and in any event within 24 hours of the incident. There should also be a review following the incident so that lessons can be learned to reduce the likelihood of recurrence in the future.



# **Appendix One: Recording form**

### Positive Handling Positive Support and Intervention Record

Name of Pupil			Class	
Date of Incident		Time	Day	
Reporting Staff			Place	
	CIDENT ical intervention was	_		able to injury?
Yes/No				• •
Were staff liable to injury	?	Yes/No	Was property about to	be damaged?
Was property actually dam	naged?	Yes/No	Was good order prejud	liced?
Other Reason				
Name	Designation	TT Trained	Involved: physically (P) observer (o)	Staff Signature
harm to the pupil	e incident began, nat			
Description of phy applied.	ysical intervention / a	control / restro	uint used and how	v that was
	• • • • • • • • • • • • • • • • • • • •			
	• • • • • • • • • • • • • • • • • • • •	• • • • • • • • • • • • • • • • • • • •		• • • • • • • • • • • • • • • • • • • •
	• • • • • • • • • • • • • • • • • • • •			
				• • • • • • • • • • • • • • • • • • • •

### Knights Enham Schools

### Restrictive Physical Intervention Policy



.....

Nature of physical controls used: Friendly, Single elbow, Figure four, Double elbow, Wrap (describe)						
seq	Hold	Duration	Staff name	Position	How successful was this hold?	
			TT trained	Stand /	score 1 to 5	
			(Y / N)	Sit	(5 most effective)	
1			(Y / N)			
2			(Y / N)			
3			(Y / N)			
Ground: (ensure that any progression to ground is described above)						
Did the Pupil go to the ground independently? Yes / No Was the Pupil taken to the ground by staff? Yes / No						
	· · · · · · · · · · · · · · · · · · ·					

How did pupil respond?
······································
What follow up has been agreed?
DE-ESCALATION TECHNIQUES USED: (Please tick)
Verbal advice and support [] Reassurance [] Calm script/talking [] Persuasion [] Distraction [] Appropriate humour [] Option offered [] Step away [] Time out offered [] Time out directed []
Planned ignoring [] Negotiation [] Staff changeover [] Success reminded [] Take up time []
Choices/Limits/Consequences [ ]
Other:
Why didn't the techniques above have a positive effect?
Measures taken to ensure that the pupil was calmed after the incident.
Record of any injuries to pupils/staff or any damage to property
Key reflections from debrief

### Knights Enham Schools

### Restrictive Physical Intervention Policy



	Signature of report writer	Time	Date
	Signature of pupil	Time	Date
	Parents Informed by	Time	Date
	Incident discussed with pupil	Time	Date
	Other professionals informed	No who	
	Violent Incident form completed Yes / No No	First Aid book completed for Pupil	Yes /
	Further Action Taken (e.g.: IBMP/RA written or updated	l, meeting scheduled with other agency/parents	etc.)
Sign	ned by SLT	Date	



### **Appendix Two: Authorised staff**

Teachers and those whose contracts give them control and charge of pupils are authorised by statute to use reasonable force if necessary in order to prevent a pupil from doing, or continuing to do any of the following:

- 1. committing an offence (or, for a pupil under the age of criminal responsibility, what would be an offence for an older pupil).
- 2. causing personal injury to, or damage to the property (including the pupil himself).
- 3. prejudicing the maintenance of good order and discipline at the school or among any pupils receiving education at the school, whether during a teaching session or otherwise.

However, school staff are cautious about the use of restrictive physical intervention under the "prejudicial to the maintenance of good order and discipline" clause and would only do this in exceptional circumstances, with staff that know the student well and who are able to make informed judgements about the relative risks of using, or not using, restrictive physical intervention.

The headteacher may wish to specifically authorise other individuals to have control and charge of pupils for a specific period of time, e.g. for the duration of a school trip. The headteacher should ensure that these people, and everyone automatically authorised by contract, are aware of what the authorisation means. The headteacher should also ensure that those not authorised have been told what steps to take in the case of an emergency.





## **Appendix Three: Record of staff training**

The table below is record of all staff training relating to behaviour management, preventative approaches, managing conflict and restrictive physical intervention techniques.

Dates of training	Course attended	Dates for future refresher training
1.7.2024	Team Teach Level 2	
1.7.2024	Team Teach Level 2	
1.7.2024	Team Teach Level 2	
1 1 2024	Team Teach Level 2	
		TBC
1.1.2024	Team Teach Level 2	
1.1.2024	Team Teach Level 2	
1.9.2023 1.9.2023 1.9.2023 1.9.2023 1.9.2023 1.9.2023 1.9.2023 1.9.2023 1.9.2023 1.9.2023	Team Teach Level 1	
	1.7.2024 1.7.2024 1.7.2024 1.1.2024 1.1.2024 1.1.2024 1.1.2024 1.1.2024 1.1.2024 1.9.2023 1.9.2023 1.9.2023 1.9.2023 1.9.2023 1.9.2023 1.9.2023 1.9.2023 1.9.2023 1.9.2023 1.9.2023 1.9.2023	1.7.2024 Team Teach Level 2 1.7.2024 Team Teach Level 2 1.7.2024 Team Teach Level 2 1.1.2024 Team Teach Level 1 1.9.2023 Team Teach Level 1

V niahaa	Embana	Cahaal	_
Knights	rnnam	SCHOOL	`

Knights Enham Schools



### **Appendix Four: Risk Assessment document**

### CHILDREN'S SERVICES RISK ASSESSMENT TEMPLATE FORM RATF-024

### **Challenging Behaviour In School Risk Assessment**

(replace with more accurate title of risk assessment if required)

To be completed using local information & using the **Part 3 Guidance Notes** within this document

### This assessment is in three parts:

- Part 1 General information & assessment summary comments
- Part 2 The assessment
- Part 3 Guidance notes for carrying out the assessment

PART 1 GENERAL INFORMATION & ASSESSMENT SUMMARY COMMENTS
--

School / Site	Insert school or site where assessment being carried out
Name of pupil	Insert name of pupil whose behaviour is being assessed
Year group	Insert year group of pupil under assessment
Assessment date	Insert date when risk assessment is being carried out
Assessment serial number	Insert local serial/identification number for future reference

Assessor's comments	Insert comments relevant to findings as appropriate



Name of assessor	Signature of	Date
	assessor	

Assessment reviews	Set future review dates and sign/comment upon comments			
Review date	Reviewed by	Reviewer signature	Remarks	

PART 2	The Assessment
--------	----------------

### Behaviours causing concern

Use Table One to record the first two aspects of the risk assessment.

#### **Target**

The target column should be used to indicate the person to whom the challenging behaviour is usually directed, using the following key:

**Self** The pupil – him or herself

**Staff** Members of staff

**Visitor** Visitors to the school; members of the public when

outside of school

**Pupils** Other pupils

**Property** The physical environment

### **Probability**

Record an informed estimate of the likelihood that the behaviour will occur again, ranging from:

**HL** Highly likely. Existing evidence leads staff to conclude

that the behaviour is more likely than not to occur

again.

**L** Likely. There is a possibility that the behaviour will

occur again.

### Knights Enham Schools



U Unlikely. Although the behaviour has occurred before, the context has changed or can be changed to make it unlikely to happen again

#### Seriousness

Make a judgement about the seriousness of each predicted behaviour.

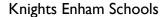
- A This would include physical injury requiring medical attention beyond basic first aid; extensive damage to property; significant distress caused to self or others; or lengthy disruption to the normal school routines.
- B This includes physical injury requiring basic first aid within the school; minor damage to property; some distress caused to self or others; or brief disruption to normal school routines.
- C No physical injury or damage to property; minor distress or disruption.

### **Influencing factors**

These are described in more detail in Table Two. The numbers referring to each factor may be transcribed as appropriate.

#### **Table One**

BEHAVIOURS CAUSING CONCERN						
Behaviour (risk)	Target	Probability	Seriousness	Influencing factors		
Verbal						
aggression						
(threatening,						
swearing)						
Physical						
aggression:						
Kicking						
Punching						
Biting						
Scratching						
Spitting						
(circle as						
appropriate)						
Hair						
pulling						
Intimidation						
communi-						
cated by						





physical		
action		
Other –		
please		
specify		
Property		
destruction		
Running		
away from		
immediate		
environ-ment		
Running off		
site		
Refusal to		
move		
Use of		
equipment as		
weapon		
(throwing		
or hitting)		
Use of		
weapon		
Other (please		
specify)		

### **Influencing factors**

Risk assessment also involves an analysis of the "hazards" – the environmental factors which influence the probability of the behaviour causing concern. In a school situation, these "hazards" are likely to include features of the daily timetable, and interaction with other pupils, and even the skills that adults demonstrate when working with the pupil.

Use Table Two below to show the factors that are associated with the behaviours causing concern.

### **Table Two (overleaf)**



### **Table Two**

	POSSIBLE INFLUENCING FACTORS	
1.	Periods of unstructured activity	
2.	Transition times	
3.	Availability of dangerous equipment	
4.	Periods of increased pressure e.g.  a Home factors (change of home circumstances)  b School factors (assessment periods, routine  c changes)  Other (please specify)	
5.	Spaces which involve close physical proximity	
6.	Particular pupils/adults (please specify)	
7.	Other (please specify)	

Some influencing factors will be particularly closely related to particular behaviours. You may choose to show this by recording the number relating to each influencing factor in the final column of Table One. This will enable you to plan your preventive measures more specifically.

#### **Preventive measures**

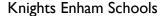
A range of common preventive measures can be taken to reduce the risk associated with challenging behaviour. Use the table below to show whether these are:

- Currently in place (P)
- Currently being actioned (A)
- Felt to be inappropriate to the particular risks presented (I)



### **Table Three**

PREVENTIVE MEASURES	Р	A	ı
Proactive measures			
Eliciting pupil view in planning and review			
Providing regular feedback and pastoral support to pupil			
Involving parent/carer in decision-making and planning			
Involving outside agencies (e.g. EP, EWO, Social Services)			
Establishing an individual plan			
Providing regular supervision to staff working with the pupil			
Adapting curriculum arrangements to reflect challenge, choice and structure levels appropriate to the pupil's assessed needs			
Adapting group arrangements to promote positive peer models and minimise inappropriate contact			
Arranging furniture and other equipment to minimise movement and frustration			
Providing frequent rest or change of activity opportunities			
Establishing a positive teaching programme to increase the pupil's range of appropriate skills			
Providing a range of rewards which the pupil can earn by demonstrating the skills defined in the teaching programme, and through other appropriate behaviour			
Identifying the message communicated by the pupil's behaviour			
Agreeing key reactive strategies for handling incidents of challenging behaviour with all staff likely to be in contact with the pupil, and ensuring that these plans are shared with parents			
Providing staff support at difficult times, such as start of day, changeover between lessons, break times, specific lessons			





Systematically reviewing difficult incidents in order to improve upon practice and learn from experience				
Other proactive measures				
(Please specify)				
Reactive strategies to respond to early warning signs or an e	escalatin	g situa	ition	
	P	A		I
Active listening				
Environmental adaptation				
(removing triggers, changing peer/staffing arrangements)				
Diversion/distraction to a preferred activity				
(Please specify)				
Assistance in the use of an agreed strategy such as a				
particular communication symbol, or an exit card				
(Please specify)				
Physical intervention (See Note 1)				
(Please specify the planned technique)				
Other				
(Please specify)				

#### Note 1

All physical intervention must take place within the context of Hampshire's policy and guidance for schools around physical intervention. Specific training in physical intervention is available through Hampshire and Isle of Wight Educational Psychology.

### **Key actions**

It is expected that any pupil whose behaviour is challenging will have an individual behaviour management plan. This will already record many of the preventive and reactive strategies designed to reduce the level of risk presented by the pupil's behaviour. There is no need to repeat these below. Instead, note the date when this plan was initially drawn up, and its proposed review date, and use the space available below to record any *additional* measures to be employed to reduce risk and the person responsible for implementing changes.

Date of current individual management plan:

Proposed date for review of current plan:						





FURTHER MEASURES TO BE TAKEN	RESPONSIBLE PERSON

### **Table Four**

ASSESSMENT SUMMARY							
Challenging behaviour risk assessment summary for:					Completed on:		
Behaviour(s) causing		nment(s) where it	Seriousness	Кеу р	reventive	Key reactive	
<u>Concern</u>	is lil	cely to be shown	(A, B or C)	stra	ategies	strategies	

### **END OF ASSESSMENT**

### Guidance notes for carrying out the assessment

#### Introduction to risk assessment

The Health and Safety Executive recommend five steps to risk assessment:

- 1. Look for the hazards
- 2. Decide who might be harmed and how
- 3. Evaluate the risks and decide whether the existing precautions are adequate or whether more should be done
- 4. Record your findings
- 5. Review your assessment and revise it if necessary

Risk assessments of challenging behaviour are influenced by the complex, interactional nature of human behaviour. Most young people will already be supported through individual plans, which will include reference to many aspects of risk assessment.

The following format is offered as one way of addressing the five steps above, but should be seen in the context of all the other positive planning that already takes place. This detailed level of risk assessment will not be appropriate in all circumstances but is important where there is feeling that individual or collective behaviours represent a significant hazard.

The framework contains the following sections:

### Behaviours causing concern

This section allows a clear description of risks – what types of behaviour does the pupil engage in, which present a risk to others? Action taken in response to this level of risk will vary according to the probability of the behaviour occurring, and the usual intended target for each behaviour.

#### Possible influencing factors

Behaviour is influenced by the context in which it occurs. This section allows staff to identify key contextual factors such as the physical and social environment, the curriculum and the recent personal history of the pupil.

### **Preventive measures**

Schools can take a range of preventive measures to reduce the risk of challenging behaviour being shown, or to reduce its intensity and duration if it has started. Some preventive measures may be implemented before the challenging behaviour even occurs; others will be responses to early warning signs, or an escalating situation. Specific actions will be related to the assessment of the behaviour and its influencing factors.

### Monitoring and review

Behaviour changes over time, and risk assessments will also need to change. Review cycles for individual plans are built into the Special Educational Needs Code of Practice, and it will be important for risk assessments to be reviewed at least as often as twice yearly in order for them to be useful documents. In many cases, the review pattern will need to be more frequent.

These reviews need to be informed by data about the ongoing level of risk. This document does not recommended formats for gathering this data, as many sources will already be available within the school. Data sources will include:

- The young person's views
- The views of those that know the young person from school, at home and in other relevant settings
- Specific incident report forms, such as violent incident records, physical intervention report forms and pastoral records of serious incidents
- Details of points/merits etc. awarded for appropriate behaviour

Useful questions to ask at the review stage include:

- Are any new patterns emerging?
- Has the duration, frequency or intensity of the behaviour changed?
- Has the level of risk altered?
- Which preventive and reactive strategies are working/not working? Why? How do we know?
- Is there anyone else who needs to be involved in the planning and review process?

### **Key actions**

It is important that the risk assessment process does not simply replicate planning and intervention already recorded in other places. The "Key actions" section simply provides a format for recording any actions that are additional to those already recorded.

#### Risk assessment summary

Some schools may choose to complete the Assessment Summary shown as Table Four so that the key points arising can be shared easily amongst staff. A number of separate behaviours can be recorded with recommended action against each behaviour.